AQA Biology (Combined & Triple)

Exam Structure

At Rossett students follow the **Triple or Combined Science AQA course**. In this course students will sit **two written exams** for each subject. For triple students this is **100 marks** and **1hour and 45 minutes** for Combined Science students this is **75 marks** and **1hour and 15 minutes**. The exam specification can be found here:

https://www.aqa.org.uk/subjects/science/gcse/biology-8461/specification-at-a-glance

https://www.aga.org.uk/subjects/science/gcse/combined-science-trilogy-8464/specification-at-a-glance

Paper 1

- Topic 1: Cell Biology
- Topic 2: Organisation
- Topic 3: Infection and response
- Topic 4: Bioenergetics

Paper 2

- Topic 5: Homeostasis and response
- Topic 6: Inheritance variation and evolution
- Topic 7: Ecology


Command words

http://filestore.aqa.org.uk/resources/science/AQA-SCIENCE-GCSE-COMMAND-WORDS.PDF



Knowledge to Learn

Prioritise which topic you are going to revise. Use your exam specification or topic checklists to help you.



Use

process.

the Knowledge Organisers and your revision guide to try to memorise this material. Use strategies like read, cover, write check, brain dumps and making flash cards/ mind. maps as part of this



Self Quizzing Materials

Self test using low stakes testing to see if you have retained this information. This could include using flash cards plus practicing some topic based exam questions and self assess your answers using the mark scheme.

Topic Based questions/Mark schemes

https://www.physicsandmathstutor.com/biology-revision/gcse-aqa/

Flash Cards (Join this class)

https://quizlet.com/join/fXPXMsCG7

Educake

https://my.educake.co.uk/student-login

Exam Paper Practice

Once you have revised all of Paper 1 or Paper 2 content you now need to practice a full paper under timed conditions.

https://www.physicsandmathstutor. com/past-papers/gcse-biology/

AQA | GCSE | Biology | Assessment resources

Summary Videos

Paper 1 summary video

Paper 2 summary video

Explanations and support

These links will take you to videos from FreeSciencelessons. This will help you with the content if you are unsure of any of the content.

GCSE Paper 1

(22) Freesciencelessons – YouTube

GCSE Paper 2

(22) Freesciencelessons - YouTube

Other useful revision sites

https://www.bbc.co.uk/bitesize/exams pecs/zpacbk7 (BBC Bitesize)

https://my.educake.co.uk/studentlogin (Educake)

AQA Chemistry (Combined & Triple)

Exam Structure

At Rossett students follow the Triple or Combined Science AQA course. In this course students will sit two written exams for each subject. For triple students this is 100 marks and 1 hour and 45 minutes for Combined Science students this is 75 marks and 1 hour and 15 minutes. The exam specification can be found here: https://www.aqa.org.uk/subjects/science/gcse/chemistry-8462/specificationat-a-alance

https://www.gaa.org.uk/subjects/science/acse/combined-science-trilogy-8464/specification-at-aglance

Paper 1

- •1. Atomic structure and the periodic table
- •2. Bonding, structure, and the properties of matter
- •3. Quantitative chemistry
- •4. Chemical changes
- •5. Energy changes

Paper 2

- ·6. The rate and extent of chemical change
- •7. Organic chemistry
- ·8. Chemical analysis
- •9. Chemistry of the atmosphere
- •10. Using resources

Exam Paper Practice

Once you have revised all of Paper 1 or Paper 2 content you now need to practice a full paper under timed conditions.

https://www.physicsandmathstutor.co m/past-papers/acse-chemistry/

AQA | GCSE | Chemistry | Assessment resources

Summary Videos

The Whole of AQA GCSE Chemistry Paper 1 | 22nd May 2023 - YouTube

The Whole of AQA GCSE Chemistry Paper 2 | 13th June 2023 - YouTube

http://filestore.aga.org.uk/resources/science/AQA-




Command words

SCIENCE-GCSE-COMMAND-WORDS.PDF

Knowledge to Learn

Prioritise which topic you going to revise starting with your weakest topics first. Use your exam specification or topic checklists to help you.

Use your **revision** guide to try to memorise this material. Use strategies like **read**, cover, write check, brain dumps and making flash cards/ mind. maps as part of this process.





Self Quizzing Materials

Scan the QR code on your glossary sheets to test yourself, using Quizlet, on the key vocabulary from each topic.

Self test using low stakes testing to see if you have retained this information. This could include using flash cards plus practicing some topic based exam questions and self assess your answers using the mark schemes found here. https://www.physicsandmathstutor.com/c hemistry-revision/acse-aaa/

Educake

https://mv.educake.co.uk/student-loain

Topic Explanations and support

These links will take you to videos from FreeSciencelessons. This will help you with the content if you are unsure of any of the content.

GCSE Paper 1

Freesciencelessons – YouTube

GCSE Paper 2

Freesciencelessons - YouTube

Other useful revision sites

GCSE Chemistry (Sinale Science) -AQA - BBC Bitesize (BBC Bitesize)

AQA Physics (Combined & Triple)

Exam Structure

At Rossett students follow the **Triple or Combined Science AQA course**. In this course students will sit **two written exams** for each subject. For triple students this is **100 marks** and **1 hour and 45 minutes** for Combined Science students this is **75 marks** and **1 hour and 15 minutes**. The exam specification can be found here: https://www.aqa.org.uk/subjects/science/gcse/physics-8463/specification-at-a-alance

https://www.aqa.org.uk/subjects/science/gcse/combined-science-trilogy-8464/specification-at-aglance

Paper 1

- •1. Energy
- •2. Electricity
- •3. Particle model of matter
- 4. Atomic structure

Paper 2

- •5. Forces
- ·6. Waves
- •7. Magnetism and electromagnetism
- ·8. Space physics (physics only)

Command words


http://filestore.aqa.org.uk/resources/science/AQA-SCIENCE-GCSE-COMMAND-WORDS.PDF



Knowledge to Learn

Prioritise which topic you are going to revise starting with your weakest topics first. Use your exam specification or topic **checklists** to help you.

Use your revision guide to try to memorise this material. Use strategies like read, cover, write check, brain dumps and making flash cards/mind. maps as part of this process.





Self Quizzing Materials

Scan the **QR code on your glossary sheets** to test yourself, using Quizlet, on the key vocabulary from each topic.

Self test using low stakes testing to see if you have retained this information. This could include using flash cards plus practicing some topic based exam questions and self assess your answers using the mark schemes found here. https://www.physicsandmathstutor.com/physics-revision/acse-aga/

Educake

https://my.educake.co.uk/student-login

Exam Paper Practice

Once you have revised all of Paper 1 or Paper 2 content you now need to practice a full paper under timed conditions.

https://www.physicsandmathstutor.co m/past-papers/acse-physics/

AQA | GCSE | Physics | Assessment resources

Summary Videos

The Whole of AQA GCSE Physics Paper 1 | 25th May 2023 - YouTube

The Whole of AQA GCSE Physics Paper 2 | 16th June 2023 - YouTube

Topic Explanations and support

These links will take you to videos from FreeSciencelessons. This will help you with the content if you are unsure of any of the content.

GCSE Paper 1

<u>Freesciencelessons – YouTube</u>

GCSE Paper 2

Freesciencelessons - YouTube

Other useful revision sites

GCSE Physics (Single Science) - BBC Bit esize (BBC Bitesize)